

June 2020

Statistical appendix Atradius Payment Practices Barometer

Asia – key survey results

Statistical appendix

Asia: proportion of total B2B sales made on credit	3
Average payment term recorded in Asia (average days)	4
Asia: % of past due B2B receivables by age of account	5
Asia: % split of on time, overdue payments and write-offs	5
Asia: % of respondents reporting late payment from B2B customers	6
Asia: expected changes in the percentage of overdue B2B invoices over the next 12 months	7
Asia: expected changes in the percentage of long-term overdue B2B invoices (over 90 days old)	8
Asia: expected changes in DSO	9
Asia: expected changes in the % of write-offs over the next 12 months	10
Asia: expected changes in the dependence of businesses on bank finance over the next 12 months	11
Asia: expected changes in businesses' indebtedness over the next 12 months	12
Asia: expected changes in access to bank lending over the next 12 months	13
Asia: expected changes in business performance over the next 12 months (by country)	14

Disclaimer

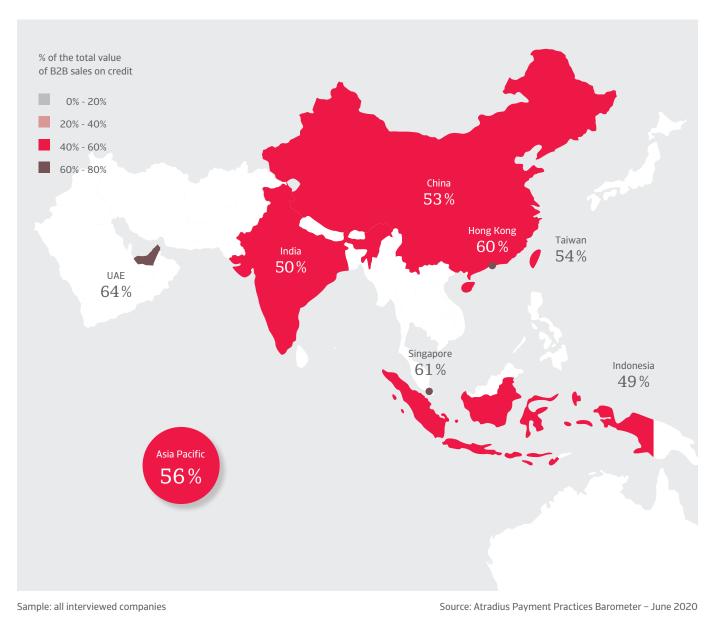
This report is provided for information purposes only and is not intended as a recommendation as to particular transactions, investments or strategies in any way to any reader. Readers must make their own independent decisions, commercial or otherwise, regarding the information provided. While we have made every attempt to ensure that the information contained in this report has been obtained from reliable sources, Atradius is not responsible for any errors or omissions, or for the results obtained from the use of this information. All information in this report is provided 'as is', with no guarantee of completeness, accuracy, timeliness or of the results obtained from its use, and without warranty of any kind, express or implied. In no event will Atradius, its related partnerships or corporations, or the partners, agents or employees thereof, be liable to you or anyone else for any decision made or action taken in reliance on the information in this report or for any consequential, special or similar damages, even if advised of the possibility of such damages.

Copyright <u>Atradius N.V.</u> 2020

If you've found this report useful, why not visit our website <u>www.atradius.com</u>, where you'll find many more Atradius publications focusing on the global economy, including country reports, industry analysis, advice on credit management and essays on current business issues.



Connect with Atradius on Social Media



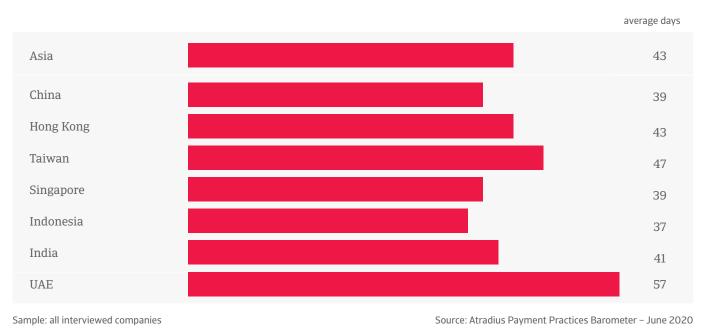
Asia: proportion of total B2B sales made on credit

By business sector / by business size

	Industry			Business size	
Manufacturing	Wholesale / Retail / Distribution	Services	Micro-enterprises	SMEs	Large enterprises
57%	56%	51%	54%	54%	63%

Sample: all interviewed companies

Average payment term recorded in Asia (average days)

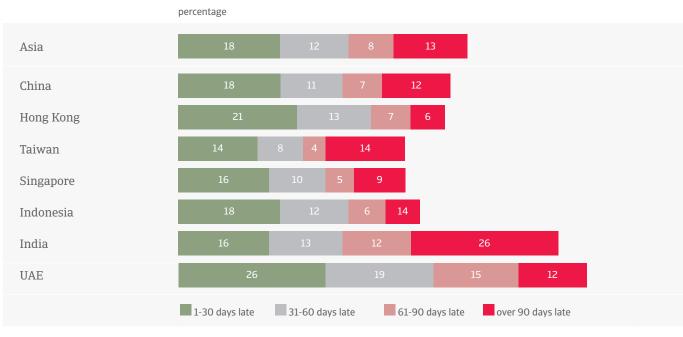


By business sector / by business size (average days)

	Industry			Business size	
Manufacturing	Wholesale / Retail / Distribution	Services	Micro-enterprises	SMEs	Large enterprises
42	45	41	41	44	40

Sample: all interviewed companies

Source: Atradius Payment Practices Barometer – June 2020

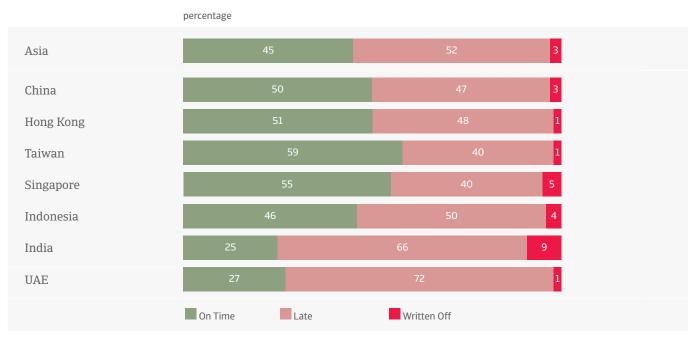


Asia: % of past due B2B receivables by age of account

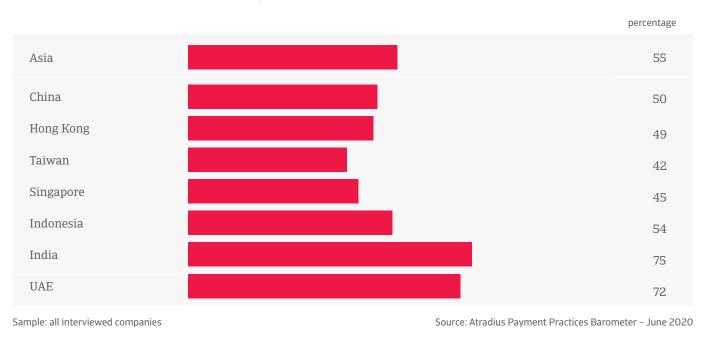
Sample: all interviewed companies

Source: Atradius Payment Practices Barometer – June 2020

Asia: % split of on time, overdue payments and write-offs



Sample: all interviewed companies



Asia: % of respondents reporting late payment from B2B customers

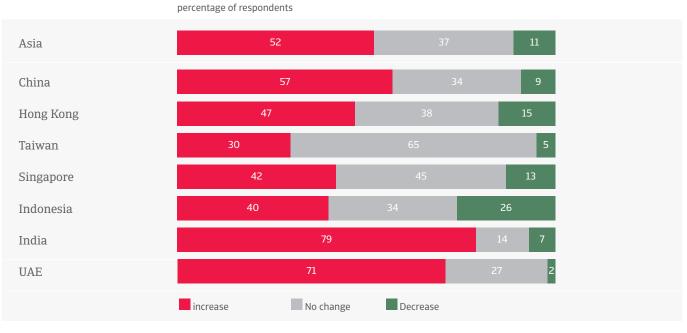
By business sector / by business size (average days)

	Industry			Business size	
Manufacturing	Wholesale / Retail / Distribution	Services	Micro-enterprises	SMEs	Large enterprises
54%	57%	48%	52%	60%	50%

Sample: all interviewed companies

Source: Atradius Payment Practices Barometer – June 2020

Asia: expected changes in the percentage of overdue B2B invoices paid late over the next 12 months



Sample: all interviewed companies

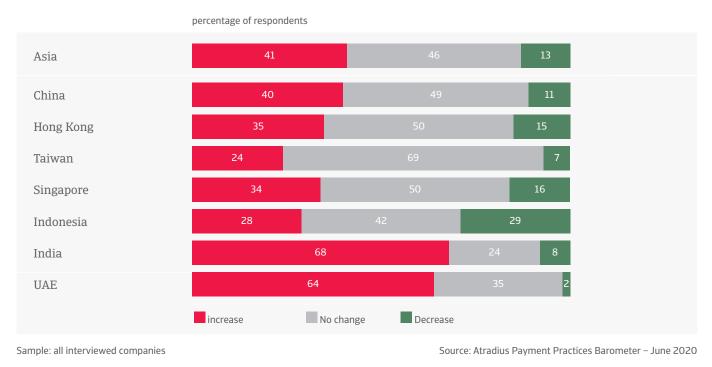
Source: Atradius Payment Practices Barometer – June 2020

By business sector / by business size

	Industry				Business size	
	Manufacturing	Wholesale / Retail / Distribution	Services	Micro- enterprises	SMEs	Large enterprises
Increase	45%	56%	56%	47%	53%	50%
No change	42%	33%	34%	41%	36%	36%
Decrease	13%	11%	9%	12%	11%	14%

Sample: all interviewed companies

Asia: expected changes in the percentage of long-term overdue B2B invoices (over 90 days old)

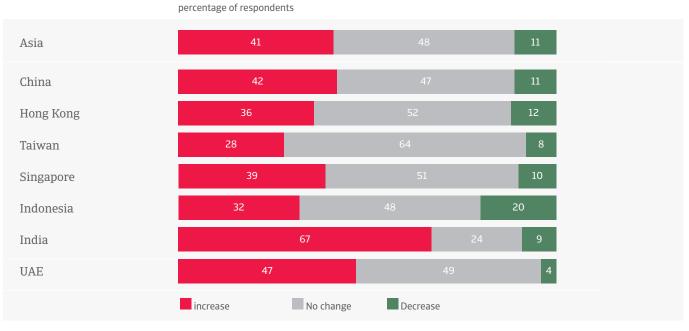


By business sector / by business size

	Industry				Business size	
	Manufacturing	Wholesale / Retail / Distribution	Services	Micro- enterprises	SMEs	Large enterprises
Increase	37%	46%	37%	39%	43%	36%
No change	48%	42%	52%	48%	45%	47%
Decrease	16%	12%	11%	2%	12%	17%

Sample: all interviewed companies

Asia: expected changes in DSO



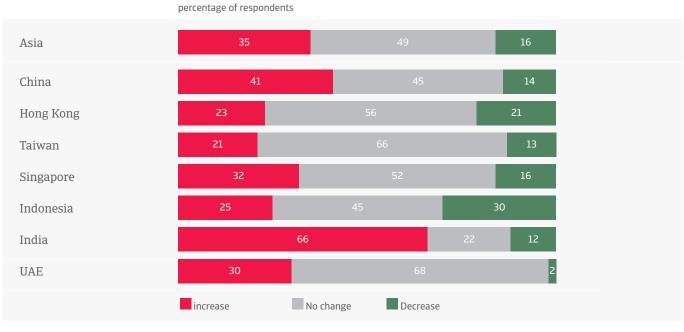
Sample: all interviewed companies

Source: Atradius Payment Practices Barometer – June 2020

By business sector / by business size

	Industry				Business size	
	Manufacturing	Wholesale / Retail / Distribution	Services	Micro- enterprises	SMEs	Large enterprises
Increase	36%	45%	45%	41%	45%	42%
No change	52%	44%	46%	56%	47%	44%
Decrease	12%	10%	9%	9%	10%	14%

Sample: all interviewed companies



Asia: expected changes in the % of write-offs over the next 12 months

Sample: all interviewed companies

Source: Atradius Payment Practices Barometer – June 2020

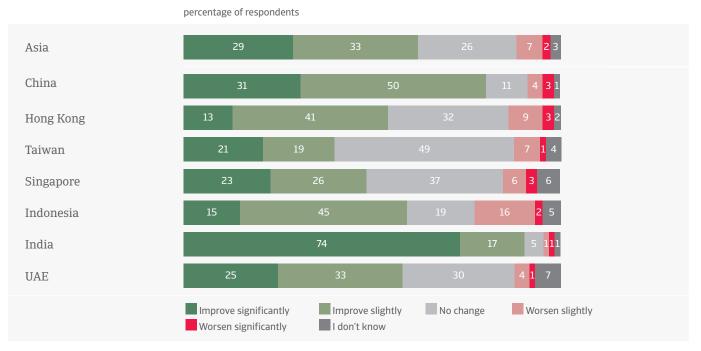
By business sector / by business size

	Industry				Business size	
	Manufacturing	Wholesale / Retail / Distribution	Services	Micro- enterprises	SMEs	Large enterprises
Increase	30%	38%	37%	30%	35%	36%
No change	54%	46%	49%	57%	49%	45%
Decrease	17%	16%	14%	14%	16%	19%

Sample: all interviewed companies

Source: Atradius Payment Practices Barometer - June 2020

Asia: expected changes in the dependence of businesses on bank finance over the next 12 months



Sample: all interviewed companies

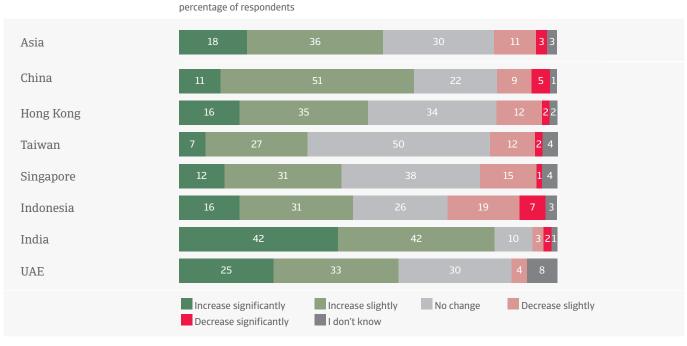
Source: Atradius Payment Practices Barometer – June 2020

By business sector / by business size

	Industry			Business size		
	Manufacturing	Wholesale / Retail / Distribution	Services	Micro- enterprises	SMEs	Large enterprises
Improve significantly	24%	17%	32%	14%	22%	25%
Improve slightly	38%	38%	40%	38%	39%	35%
No change	20%	19%	12%	26%	17%	22%
Worsen slightly	15%	20%	11%	15%	17%	15%
Worsen significantly	1%	4%	1%	3%	3%	2%
I don't know	2%	3%	4%	4%	2%	2%

Sample: all interviewed companies

Asia: expected changes in the businesses' indebtedness over the next 12 months



Sample: all interviewed companies

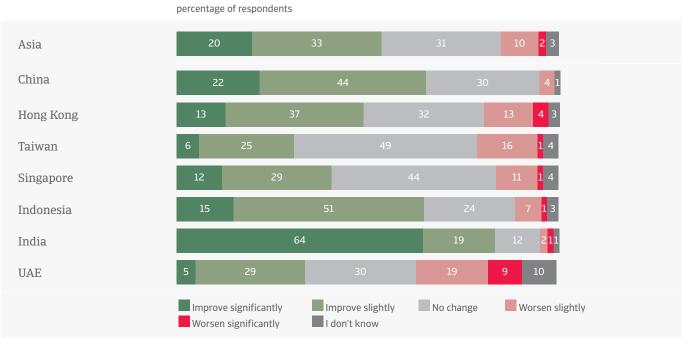
Source: Atradius Payment Practices Barometer – June 2020

By business sector / by business size

	Industry			Business size		
	Manufacturing	Wholesale / Retail / Distribution	Services	Micro- enterprises	SMEs	Large enterprises
Increase significantly	15%	21%	17%	18%	17%	23%
Increase slightly	35%	36%	38%	30%	37%	33%
No change	33%	28%	25%	33%	29%	30%
Decrease slightly	11%	10%	12%	12%	11%	9%
Decrease significantly	3%	2%	3%	3%	3%	3%
I don't know	3%	3%	5%	6%	3%	2%

Sample: all interviewed companies





Sample: all interviewed companies

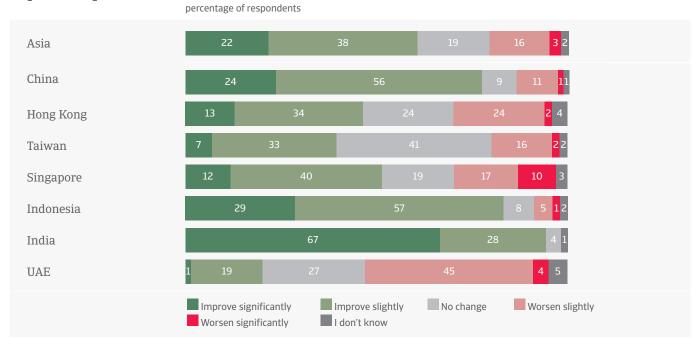
Source: Atradius Payment Practices Barometer – June 2020

By business sector / by business size

	Industry			Business size		
	Manufacturing	Wholesale / Retail / Distribution	Services	Micro- enterprises	SMEs	Large enterprises
Improve significantly	19%	17%	28%	18%	19%	21%
Improve slightly	35%	34%	25%	22%	34%	37%
No change	33%	30%	30%	39%	31%	29%
Worsen slightly	9%	12%	8%	14%	10%	9%
Worsen significantly	2%	3%	2%	1%	3%	2%
I don't know	2%	4%	6%	7%	3%	2%

Sample: all interviewed companies

Asia: expected changes in business performance over the next 12 months (by country)



Sample: all interviewed companies

Source: Atradius Payment Practices Barometer – June 2020

By business sector / by business size

	Industry			Business size		
	Manufacturing	Wholesale / Retail / Distribution	Services	Micro- enterprises	SMEs	Large enterprises
Improve significantly	24%	17%	32%	14%	22%	25%
Improve slightly	38%	38%	40%	38%	39%	35%
No change	20%	19%	12%	26%	17%	22%
Worsen slightly	15%	20%	11%	15%	17%	15%
Worsen significantly	1%	4%	1%	3%	3%	2%
I don't know	2%	3%	4%	4%	2%	2%

Sample: all interviewed companies

Source: Atradius Payment Practices Barometer – June 2020

Atradius N.V. David Ricardostraat 1 · 1066 JS Amsterdam Postbus 8982 · 1006 JD Amsterdam The Netherlands Phone: +31 20 553 9111

> info@atradius.com www.atradius.com